Michigan Department of Health and Human Services Compliance Report Year Ended September 30, 2022



Michigan Department of Health and Human Services Compliance Report Year Ended September 30, 2022

Contents

Independent Accountant's Report	3
Independent Accountant's Report on Compliance With Requirements Applicable to Medicaid and General Fund Programs and Report on Internal Control Over Compliance In Accordance With the Community Mental Health Compliance Examination Guidelines Issued by the Michigan Department of Health and Human Services	4-5
Examined Financial Status Report - All Non-Medicaid	7-15
Examined Financial Status Report - All Non-Medicaid - Supplemental	17-19
Examined Financial Status Report - All Non-Medicaid Direct Care Wage - Supplemental	21
Examined Contract Reconciliation and Cash Settlement - General Fund	23
Examined General Fund Contract Settlement Worksheet	25
Examined General Fund Special Fund Account Worksheet	27
Schedule of Findings and Questioned Costs	29



Tel: 269-382-0170 Fax: 269-345-1666 www.bdo.com

Independent Accountant's Report

Board of Directors Genesee Health System Flint, Michigan

We have examined the accompanying financial status reports - all Non-Medicaid, all Non-Medicaid - Supplemental, all Non-Medicaid Direct Care Wage - Supplemental, contract reconciliation and cash settlement - General Fund, General Fund Contract Settlement Worksheet and General Fund Special Fund Account Worksheet (collectively referred to as "the FSRs") of Genesee Health System (the Authority) as of and for the year ended September 30, 2022 for compliance with the specified requirements described in the Michigan Department of Health and Human Services' Community Mental Health *Compliance Examination Guidelines*. The FSRs are the responsibility of management of the Authority. Our responsibility is to express an opinion on the Authority's compliance based upon our examination.

Our examination was conducted in accordance with attestation standards established by the American Institute of Certified Public Accountants and, accordingly, included examining, on a test basis, evidence about Genesee Health System's compliance with those requirements and performing such other procedures as we considered necessary in the circumstances. We believe that our examination provides a reasonable basis for our opinion.

In our opinion, the FSRs prepared by Genesee Health System complied, in all material respects, with the aforementioned requirements as of and for the year ended September 30, 2022.

This report is intended solely for the information and use of the Authority's Board, management and the Michigan Department of Health and Human Services and is not intended to be and should not be used by anyone other than these specified parties.

BDO USA, LLP

June 20, 2023



Tel: 269-382-0170 Fax: 269-345-1666 www.bdo.com

Independent Auditor's Report on Compliance With Requirements Applicable to Medicaid and General Fund Programs and Report on Internal Control Over Compliance in Accordance With the Community Mental Health Compliance Examination Guidelines Issued by the Michigan Department of Health and Human Services

Board of Directors Genesee Health System Flint, Michigan

Report on Compliance for Medicaid and General Fund Programs

Opinion on Compliance for Medicaid and General Fund Programs

We have examined the compliance of Genesee Health System (the Authority) with the specified requirements described in the Community Mental Health *Compliance Examination Guidelines*, issued by the Michigan Department of Health and Human Services (MDHHS), that are applicable to its Medicaid and General Fund Programs for the year ended September 30, 2022.

In our opinion, the Authority complied, in all material respects, with the specified requirements referred to above that could have a direct and material effect on its Medicaid and General Fund Programs for the year ended September 30, 2022.

Basis for Opinion on Compliance for Medicaid and General Fund Programs

We conducted our examination of compliance in accordance with auditing standards generally accepted in the United States of America (GAAS). Our responsibilities under those standards are further described in the Accountant's Responsibilities for the Examination of Compliance section of our report.

We are required to be independent of the Authority and to meet our other ethical responsibilities, in accordance with relevant ethical requirements relating to our examination. We believe that the examination evidence we have obtained is sufficient and appropriate to provide a basis for our opinion on compliance for the Medicaid and General Fund Programs. Our examination does not provide a legal determination of the Authority's compliance with the compliance requirements referred to above.

Responsibilities of Management for Compliance

Management of Genesee Health System is responsible for establishing and maintaining effective internal control over compliance with the requirements of laws, regulations and contracts applicable to its Medicaid and General Fund Programs.



Accountant's Responsibilities for the Examination of Compliance

Our responsibility is to express an opinion on the Authority's compliance based on our examination. Our examination was conducted in accordance with attestation standards established by the American Institute of Certified Public Accountants and, accordingly, included examining, on a test basis, evidence supporting the Authority's compliance with specified requirements based on specified criteria established by MDHHS and performing such other procedures as we considered necessary in the circumstances.

Report on Internal Control Over Compliance

A deficiency in internal control over compliance exists when the design or operation of a control does not allow management or employees, in the normal course of performing their assigned functions, to prevent, or detect and correct, noncompliance with a type of compliance requirement of the Medicaid or General Fund Programs on a timely basis. A material weakness in internal control over compliance is a deficiency or combination of deficiencies in internal control over compliance such that there is a reasonable possibility that material noncompliance with a compliance requirement of the Medicaid or General Fund Programs will not be prevented, or detected and corrected, on a timely basis. A significant deficiency in internal control over compliance is a deficiency, or a combination of deficiencies, in internal control over compliance with a type of compliance requirement of the Medicaid or General Fund Programs that is less severe than a material weakness in internal control over compliance, yet important enough to merit attention by those charged with governance.

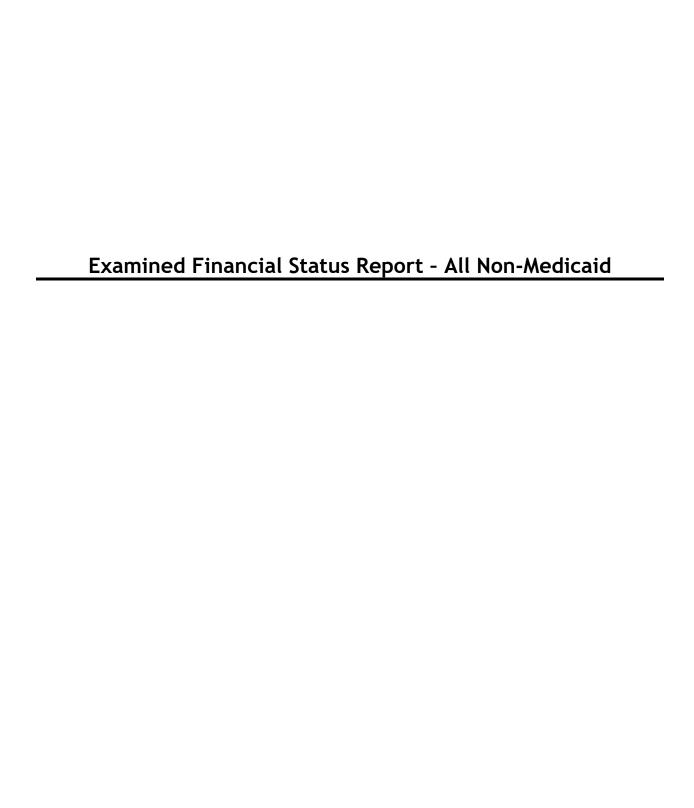
Our consideration of internal control over compliance was for the limited purpose described in the Accountant's Responsibilities for the Examination of Compliance section above and was not designed to identify all deficiencies in internal control over compliance that might be material weaknesses or significant deficiencies in internal control over compliance. Given these limitations, during our examination we did not identify any deficiencies in internal control over compliance that we consider to be material weaknesses, as defined above. However, material weaknesses or significant deficiencies in internal control over compliance may exist that were not identified.

Our examination was not designed for the purpose of expressing an opinion on the effectiveness of internal control over compliance. Accordingly, no such opinion is expressed.

The purpose of this report on internal control over compliance is solely to describe the scope of our testing of internal control over compliance and the results of that testing based on the requirements of the Community Mental Health *Compliance Examination Guidelines*, issued by the Michigan Department of Health and Human Services. Accordingly, this report is not suitable for any other purpose.

BDO USA, LLP

June 20, 2023



					EXAMINATION		
				REPORTED		EXAMINED TOTALS	
Α		MEDICAID SERVICES - Summary From FSR - Medicaid (incl Direct Care Wage)					
Α		MEDICAID SERVICES - Summary From FSR - Medicaid (Inci Direct Care Wage)					
AC		CCBHC SERVICES - Summary From FSR - Certified Community Behavioral Health Clinic					
AE		OPIOID HEALTH HOME SERVICES - Summary From FSR - Opioid Health Home Services					
AL		OFICID HEALTH HOME SERVICES - Summary From FSR - Opicid health nome Services					
AG		HEALTH HOME SERVICES - Summary From FSR - Health Home Services					
Al		HEALTHY MICHIGAN SERVICES - Summary From FSR - Healthy Michigan (incl Direct Ca	re Wage)				
, u		TELETITI INICINOSIN CENTICEO CUMINICI STITUTO CON TOCALES INICINGUI (INICIDENCIA CENTICA CENTI	io mago _j				
AK		MI HEALTH LINK SERVICES - Summary From FSR - MI Health Link					
RES		RESTRICTED FUND BALANCE ACTIVITY					
1120							
В		GENERAL FUND		ı			
В	100	REVENUE		2 227 222		2 22 222	
В	101	CMH Operations		3,667,293		3,667,293	
В	120	Subtotal - Current Period General Fund Revenue		3,667,293	-	3,667,293	
В	121	1st & 3rd Party Collections (Not in Section 226a Funds) 100% Services				-	
В	122	1st & 3rd Party Collections (Not in Section 226a Funds) 90% Services				-	
В	123	Prior Year GF Carry Forward	182,078		182,078		
В	140	Subtotal - Other General Fund Revenue	182,078	•	182,078		
В	190	TOTAL REVENUE	3,849,371	-	3,849,371		
	B 200 EXPENDITURE						
В	201	100% MDHHS Matchable Services / Costs			-		
В	202	100% MDHHS Matchable Services Based on CMHSP Local Match Cap	-	-	-		
		90% MDHHS Matchable Services / Costs - REPORTED	3,916,109				
В	203						
В	204	90% MDHHS Matchable Services / Costs - EXAMINATION ADJUSTMENTS					
B B	204 205	90% MDHHS Matchable Services / Costs - EXAMINED TOTAL	3,916,109	3,524,498	-	3,524,498	
В	204		3,916,109	3,524,498 3,524,498 324,873	-	3,524,498 3,524,498 324,873	

			EXAMINATION	
		REPORTED	ADJUSTMENTS	EXAMINED TOTALS
В	300 Redirected Funds (To) From			
В	304 (TO) Targeted Case Management - D301	(27,864)	-	(27,864)
В	309 (TO) Allowable GF Cost of Injectable Medications - G301	(21,004)		(21,004)
В	310 (TO) PIHP to Affiliate Medicaid Services Contracts - I304	_	-	_
В	310.1 (TO) PIHP to Affiliate CCBHC Medicaid Contracts - IA304	-	_	_
В	310.2 (TO) PIHP to Affiliate Opioid Health Home Services Contracts - IB304	_	-	_
В	310.3 (TO) PIHP to Affiliate Health Home Services Contracts - IC304	-	_	_
В	310.4 (TO) PIHP to Affiliate MI Health Link Services Contracts - ID304	_	_	_
В	310.5 (TO) PIHP to Affiliate CCBHC Non-Medicaid Contracts - L304	-	-	-
В	312 (TO) CMHSP to CMHSP Earned Contracts - J305 (explain - section Q)	-	-	-
В	313 FROM CMHSP to CMHSP Earned Contracts - J302			-
В	314 FROM Non-MDHHS Earned Contracts - K302			-
В	330 Subtotal Redirected Funds rows 301 - 314	(27,864)	-	(27,864)
В	331 FROM Local Funds - M302			-
В	332 FROM Risk Corridor - N303			-
В	390 Total Redirected Funds	(27,864)	-	(27,864)
В	400 BALANCE GENERAL FUND (cannot be < 0)	297,009	-	297,009
				•
ОТЦЕ	ER GF CONTRACTUAL OBLIGATIONS			
OTHE	ER OF CONTRACTUAL OBLIGATIONS			
	CODUC NON MEDICAID (DILID Has Oaks)			
С	CCBHC NON-MEDICAID - (PIHP Use Only)			
FEE F	FOR SERVICE MEDICAID			
				,
D	TARGETED CASE MANAGEMENT - (GHS Only)			
D	190 Revenue			_
D	290 Expenditure	27,864		27,864
D	295 NET TARGETED CASE MANAGEMENT (cannot be > 0)	(27,864)	-	(27,864)
D	300 Redirected Funds (To) From	(=:)00 :)		(=: ,00:)
D	301 FROM General Fund - B304	27,864		27,864
D	302 FROM Local Funds - M304	_: ;00 :		-
D	303 (TO) CMHSP to CMHSP Earned Contracts - J304.4	-	_	-
D	304 FROM CMHSP to CMHSP Earned Contracts - J303.4			_
D	390 Total Redirected Funds	27,864	-	27,864
D	400 BALANCE TARGETED CASE MANAGEMENT (GHS Only) (must = 0)	-		-
	1 11 1			

				EXAMINATION	
			DEDODTED		EVAMINED TOTAL C
			REPORTED	ADJUSTMENTS	EXAMINED TOTALS
Е		INTENTIONALLY LEFT BLANK			
F		INTENTIONALLY LEFT BLANK			
		NUISTANI E MEDIO ETONO			
G	190	INJECTABLE MEDICATIONS Revenue	I		
G	290	Expenditure			-
G	295	NET INJECTABLE MEDICATIONS (cannot be > 0)	_		_
G	300		-		-
Ğ	301	FROM General Fund - B309			_
Ğ	302	FROM Local Funds - M309			-
Ğ		Total Redirected Funds	-	-	-
Ğ		BALANCE INJECTABLE MEDICATIONS (must = 0)	-	-	-
					•
OTUE	D FUNI	ONG.			
OTHE	R FUN	JING			
Н		MDHHS EARNED CONTRACTS			
Н	100	REVENUE			
Н	101	Comprehensive Services for Behavioral Health	575,656		
Н	102	Housing and Homeless Services	-		
Н	103	Juvenile Justice Programs	-		
Н	104	Suicide Lifeline Programs	-		
Н	105	Projects for Assistance in Transition from Homelessness	-		
H	106	Regional Perinatal Collaborative	-		
Н	107	Substance Abuse & Mental Health COVID-19 Grant Program	105,043		
Н	108	Substance Use and Gambling Services	-		
H	150	Other MDHHS Earned Contracts (describe):	449,756		
H	151	Other MDHHS Earned Contracts (describe):	16,500		
H	190 200	TOTAL REVENUE EXPENDITURE	1,146,955		
H	200	Comprehensive Services for Behavioral Health	575,656		
H	201	Housing and Homeless Services	5/5,050		
H	202	Juvenile Justice Programs			
H	203	Suicide Lifeline Programs	-		
H	205	Projects for Assistance in Transition from Homelessness	-		
 	206	Regional Perinatal Collaborative	-		
H	207	Substance Abuse & Mental Health COVID-19 Grant Program	105,043		
H H	208	Substance Use and Gambling Services	-		
H	250	Other MDHHS Earned Contracts (describe):	449,756		
H	251	Other MDHHS Earned Contracts (describe):	16,500		
Н	290		1,146,955		
Н		BALANCE MDHHS EARNED CONTRACTS (must = 0)	-		

				EXAMINATION	
			DEDODTED		EVAMINED TOTAL C
			REPORTED	ADJUSTMENTS	EXAMINED TOTALS
I	l l	PIHP to AFFILIATE MEDICAID SERVICES CONTRACTS - CMHSP USE ONLY			
	100	REVENUE			
	101	Revenue - from PIHP Medicaid (incl Direct Care Wage)	125,474,653		125,474,653
	104	Revenue - from PIHP Healthy Michigan Plan (incl Direct Care Wage)	11,442,998		11,442,998
	122	1st & 3rd Party Collections - Medicare/Medicaid Consumers - Affiliate			-
	123	1st & 3rd Party Collections - Healthy Michigan Plan Consumers - Affiliate			-
	190	TOTAL REVENUE	136,917,651	-	136,917,651
I	201	Expenditure - Medicaid (incl Direct Care Wage)	125,474,653		
	202	Expenditure - Healthy Michigan Plan (incl Direct Care Wage)	11,442,998		
I	203	Expenditure - MI Health Link (Medicaid) Services (incl Direct Care Wage)	-		
I	290	TOTAL EXPENDITURE	136,917,651		
I	295	NET PIHP to AFFILIATE MEDICAID SERVICES CONTRACTS SURPLUS (DEFICIT)	-		
I	300	Redirected Funds (To) From			
	301	(TO) CMHSP to CMHSP Earned Contracts - J306	-	-	-
I	302	FROM CMHSP to CMHSP Earned Contracts - J303			-
I	303	FROM Non-MDHHS Earned Contracts - K303			-
I	304	FROM General Fund - B310			-
I	306	FROM Local Funds - M309.1			-
I	390	Total Redirected Funds	-	-	-
I	400 I	BALANCE PIHP to AFFILIATE MEDICAID SERVICES CONTRACTS (must = 0)	-	-	-
IA		PIHP to AFFILIATE CCBHC SERVICES CONTRACTS - CMHSP USE ONLY			
IA	100	REVENUE			
IA.	101	Revenue - Medicaid Base			_
IA.	102	Revenue - Medicaid Supplemental			_
IA	103	Revenue - MI Health Link CCBHC Consumers			_
ΪA	104	1st & 3rd Party Collections - Medicaid			_
IA	121	Revenue - Healthy Michigan Base			_
ΪA	122	Revenue - Healthy Michigan Supplemental			_
IA	124	1st & 3rd Party Collections - Healthy Michigan			_
ΪA	190	TOTAL REVENUE	-	-	-
IA	200	EXPENDITURE			
IA	201	Expenditure - Medicaid (Including MI Health Link)			-
IA	202	Expenditure - Healthy Michigan			-
ΪA	290	TOTAL EXPENDITURE	-	-	-
IA	295	NET PIHP to AFFILIATE CONTRACTS SURPLUS (DEFICIT)	-	-	-
IA	300	Redirected Funds (To) From			
IA	301	(TO) CMHSP to CMHSP Earned Contracts - J306.2	-	-	-
IA	302	FROM CMHSP to CMHSP Earned Contracts - J303.2			-
IA	303	FROM Non-MDHHS Earned Contracts - K303.2			-
IA	304	FROM General Fund - B310.1			-
IA	305	(TO) Local Funds - M316	-	-	-
IA	306	FROM Local Funds - M309.2			-
IA		Total Redirected Funds	-	-	-
IA		BALANCE PIHP to AFFILIATE CCBHC SERVICES CONTRACTS (must = 0)	-	-	-
-		· 1 · · · · /			

			EXAMINATION	
		REPORTED		EXAMINED TOTALS
IB	PIHP to AFFILIATE OPIOID HEALTH HOME SERVICES CONTRACTS - CMHSP USE ONLY			
IB	190 Revenue - Medicaid Opioid Health Home Services - from PIHP			_
IB	290 Expenditure - Medicaid Opioid Health Home Services			_
IB	295 NET PIHP to AFFILIATE OPIOID HEALTH HOME SERVICES CONTRACTS SURPLUS (DEFICIT)	_	_	-
IB	300 Redirected Funds (To) From		_	
IB	304 FROM General Fund - B310.2			
IB	306 FROM Local Funds - M309.3			_
IB	390 Total Redirected Funds	_	-	-
IB	400 BALANCE PIHP to AFFILIATE OPIOID HEALTH HOME SERVICES CONTRACTS (cannot be < 0)	_	_	
ib	400 BALANCE THIS TO ALTIELATE OF IOID HEALTH HOME CERVICES CONTINACTO (Califict Se v V)	_	_	-
IC	PIHP to AFFILIATE HEALTH HOME SERVICES CONTRACTS - CMHSP USE ONLY			
IC	190 Revenue - Medicaid Health Home Services - from PIHP			-
IC	290 Expenditure - Medicaid Health Home Services			-
IC	295 NET PIHP to AFFILIATE HEALTH HOME SERVICES CONTRACTS SURPLUS (DEFICIT)	-	-	-
IC	300 Redirected Funds (To) From			
IC	304 FROM General Fund - B310.3			-
IC	306 FROM Local Funds - M309.4			-
IC	390 Total Redirected Funds	-	-	-
IC	400 BALANCE PIHP to AFFILIATE HEALTH HOME SERVICES CONTRACTS (cannot be < 0)	-	-	-
ID	PIHP to AFFILIATE MI HEALTH LINK SERVICES CONTRACTS - CMHSP USE ONLY			
ID	100 REVENUE			
ID	101 Revenue - MI Health Link - from PIHP			-
ID	122 1st & 3rd Party Collections - MI Health Link Consumers - Affiliate			_
ID	190 TOTAL REVENUE	-	_	-
ID	200 EXPENDITURE			
ID	201 Expenditure			_
ID	290 TOTAL EXPENDITURE	_	_	-
ID	295 NET PIHP to AFFILIATE MI HEALTH LINK SERVICES CONTRACTS SURPLUS (DEFICIT)	-	_	-
İD	300 Redirected Funds (To) From			
ID	301 (TO) CMHSP to CMHSP Earned Contracts - J306.3	_	_	_
ID	302 FROM CMHSP to CMHSP Earned Contracts - J303.3			_
ID	303 FROM Non-MDHHS Earned Contracts - K303.3			-
ID	304 FROM General Fund - B310.4			-
ID	306 FROM Local Funds - M309.5			<u> </u>
ID	390 Total Redirected Funds	_	_	
ID	400 BALANCE PIHP to AFFILIATE MI HEALTH LINK SERVICES CONTRACTS (must = 0)	-	-	-
ן טון	HUUDALANGE FILIF 10 ALI ILIATE IVII NEALTH LINK SERVICES CONTRACTS (IIIUSL = V)	-	_	_

J CMHSP to CMHSP EARNED CONTRACTS			+	-		
J CMHSP to CMHSP EARNED CONTRACTS 142,008 142, J 190 Revenue 142,008 142, J 295 Expenditure 142,008 142, J 295 NET CMHSP to CMHSP EARNED CONTRACTS SURPLUS (DEFICIT) J 300 Redirected Funds (To) From					EXAMINATION	
J 190 Revenue				REPORTED	ADJUSTMENTS	EXAMINED TOTALS
J 190 Revenue	J		CMHSP to CMHSP EARNED CONTRACTS			
J 295 NET CMHSP to CMHSP EARNED CONTRACTS SURPLUS (DEFICIT)	J			142,008		142,008
J 300 Redirected Funds (To) From J 302 (TO) General Fund - B313 -	J	290	Expenditure	142,008		142,008
J 302 (TO) General Fund - B313	J	295	NET CMHSP to CMHSP EARNED CONTRACTS SURPLUS (DEFICIT)	-	-	-
J 303 (TO) PIHP to Affiliate Medicaid Services Contracts - I302 - - J 303.2 (TO) PIHP to Affiliate CCBHC Medicaid Contracts - IA302 - J 303.3 (TO) PIHP to Affiliate MI Health Link Services Contracts - ID302 - J 303.4 (TO) Targeted Case Management - D304 - - J 303.5 (TO) PIHP to Affiliate CCBHC Non-Medicaid Contracts - L302 - J 304.4 FROM Targeted Case Management - D303 J 304.5 FROM Targeted Case Management - D303 J 305.5 FROM General Fund - B312 J 306.6 FROM PIHP to Affiliate Medicaid Services Contracts - I301 J 306.2 FROM PIHP to Affiliate CCBHC Medicaid Contracts - IA301 J 306.2 FROM PIHP to Affiliate CCBHC Medicaid Contracts - I3031 J 306.4 FROM PIHP to Affiliate CCBHC Non-Medicaid Contracts - L301 J 307 FROM Local Funds - M310 J 307 Total Redirected Funds	J	300				
J 303.2 (TO) PIHP to Affiliate CCBHC Medicaid Contracts - IA302 - - J 303.3 (TO) PIHP to Affiliate M Health Link Services Contracts - ID302 - J 303.4 (TO) Targeted Case Management - D304 - J 303.5 (TO) PIHP to Affiliate CCBHC Non-Medicaid Contracts - L302 - J 304.4 FROM Targeted Case Management - D303 J 305 FROM Beneral Fund - B312 J 306 FROM PIHP to Affiliate Medicaid Services Contracts - I301 J 306.2 FROM PIHP to Affiliate CCBHC Medicaid Contracts - IA301 J 306.3 FROM PIHP to Affiliate CCBHC Medicaid Contracts - ID301 J 306.4 FROM PIHP to Millate COBHC Non-Medicaid Contracts - L301 J 307 FROM Local Funds - M310 J 309 Total Redirected Funds - J 400 BALANCE CMHSP to CMHSP EARNED CONTRACTS (must = 0) K 190 Revenue 4,340,491 4,340	J	302		-	-	-
J 303.3 (TO) PIHP to Affiliate MI Health Link Services Contracts - ID302	J			•	-	-
J 303.4 (TO) Targeted Case Management - D304 J 303.5 (TO) PIHP to Affiliate CCBHC Non-Medicaid Contracts - L302 J 304.4 FROM Targeted Case Management - D303 J 305. FROM General Fund - B312 J 306. FROM PIHP to Affiliate Medicaid Services Contracts - I301 - J 306.2 FROM PIHP to Miliate CCBHC Medicaid Contracts - IA301 - J 306.3 FROM PIHP to Miliate CCBHC Medicaid Contracts - IA301 - J 306.4 FROM PIHP to Miliate CCBHC Non-Medicaid Contracts - L301 - J 307. FROM Local Funds - M310 - J 309. Total Redirected Funds J 400 BALANCE CMHSP to CMHSP EARNED CONTRACTS (must = 0) - K NON-MDHHS EARNED CONTRACTS Miliate CBHC Must - K 290 Expenditure 4,340,491 4,3	J			-	-	-
J 303.5 (TO) PIHP to Affiliate CCBHC Non-Medicaid Contracts - L302	J			-	-	-
J 304.4 FROM Targeted Case Management - D303	J			-	-	-
J 305	J			-	-	-
J 306	_					-
J 306.2 FROM PIHP to Affiliate CCBHC Medicaid Contracts - IA301 J 306.3 FROM PIHP to MI Health Link Services Contracts - ID301 J 306.4 FROM PIHP to Affiliate CCBHC Non-Medicaid Contracts - L301 J 307 FROM Local Funds - M310 FROM Local Funds - M310 J 400 BALANCE CMHSP to CMHSP EARNED CONTRACTS (must = 0) - - K NON-MDHHS EARNED CONTRACTS Material Services Contracts - ID301 Material Services Contracts - ID303 Material Material Servic						-
J 306.3 FROM PIHP to MI Health Link Services Contracts - ID301 J 306.4 FROM PIHP to Affiliate CCBHC Non-Medicaid Contracts - L301 J 307 FROM Local Funds - M310 J 309 Total Redirected Funds - J 400 BALANCE CMHSP to CMHSP EARNED CONTRACTS (must = 0) - -						-
J 306.4 FROM PIHP to Affiliate CCBHC Non-Medicaid Contracts - L301 J 307 FROM Local Funds - M310	_					-
J 307 FROM Local Funds - M310 J 309 Total Redirected Funds J 400 BALANCE CMHSP to CMHSP EARNED CONTRACTS (must = 0) K NON-MDHHS EARNED CONTRACTS - K 190 Revenue 4,340,491 4,340, K 290 Expenditure 4,340,491 4,340,491 4,340,491 K 295 NET NON-MDHHS EARNED CONTRACTS SURPLUS (DEFICIT) K 300 Redirected Funds (To) From - K 301 (TO) General Fund - B314 - - K 302 (TO) General Fund - B314 - - K 303 (TO) PIHP to Affiliate Medicaid Services Contracts - I303 - - K 303.3 (TO) PIHP to Affiliate MI Health Link Services Contracts - ID303 - - K 303.4 (TO) PIHP to Affiliate CCBHC Non-Medicaid Contracts - L303 - - K 303.4 (TO) PIHP to Affiliate CCBHC Non-Medicaid Contracts - L303 - - K 303.4 (TO) PIHP to Affiliate CCBHC Non-Medicaid Contracts - L303 - - K 303.4 (TO) PIHP to Affiliate CCBHC Non-Medicaid Contracts - L303 - - K 303.4 (TO) PIHP to Affiliate CCBHC Non-Medicaid Contracts - L303 - - K 303.4 (TO) PIHP to Affiliate CCBHC Non-Medicaid Contracts - L303 - - K 303.4 (TO) PIHP to Affiliate CCBHC Non-Medicaid Contracts - L303 - -						-
J 390 Total Redirected Funds - - - J 400 BALANCE CMHSP to CMHSP EARNED CONTRACTS (must = 0) - - K NON-MDHHS EARNED CONTRACTS K 190 Revenue 4,340,491 4,340,4						-
X NON-MDHHS EARNED CONTRACTS (must = 0) -						-
K NON-MDHHS EARNED CONTRACTS K 190 Revenue 4,340,491 4,340, K 290 Expenditure 4,340,491 4,340, K 295 NET NON-MDHHS EARNED CONTRACTS SURPLUS (DEFICIT) - - K 300 Redirected Funds (To) From - - K 302 (TO) General Fund - B314 - - K 303 (TO) PIHP to Affiliate Medicaid Services Contracts - I303 - - K 303.2 (TO) PIHP to Affiliate CCBHC Medicaid Contracts - IA303 - - K 303.3 (TO) PIHP to Affiliate MI Health Link Services Contracts - ID303 - - K 303.4 (TO) PIHP to Affiliate CCBHC Non-Medicaid Contracts - L303 - -	J			-	-	-
K 190 Revenue 4,340,491 4,340, K 290 Expenditure 4,340,491 4,340, K 295 NET NON-MDHHS EARNED CONTRACTS SURPLUS (DEFICIT) - - K 300 Redirected Funds (To) From - - K 302 (TO) General Fund - B314 - - K 303 (TO) PIHP to Affiliate Medicaid Services Contracts - I303 - - K 303.2 (TO) PIHP to Affiliate CCBHC Medicaid Contracts - IA303 - - K 303.3 (TO) PIHP to Affiliate MI Health Link Services Contracts - ID303 - - K 303.4 (TO) PIHP to Affiliate CCBHC Non-Medicaid Contracts - L303 - -	J	400	BALANCE CMHSP to CMHSP EARNED CONTRACTS (must = 0)	-	-	-
K 190 Revenue 4,340,491 4,340, K 290 Expenditure 4,340,491 4,340, K 295 NET NON-MDHHS EARNED CONTRACTS SURPLUS (DEFICIT) - - K 300 Redirected Funds (To) From - - K 302 (TO) General Fund - B314 - - K 303 (TO) PIHP to Affiliate Medicaid Services Contracts - I303 - - K 303.2 (TO) PIHP to Affiliate CCBHC Medicaid Contracts - IA303 - - K 303.3 (TO) PIHP to Affiliate MI Health Link Services Contracts - ID303 - - K 303.4 (TO) PIHP to Affiliate CCBHC Non-Medicaid Contracts - L303 - -						
K 190 Revenue 4,340,491 4,340, K 290 Expenditure 4,340,491 4,340, K 295 NET NON-MDHHS EARNED CONTRACTS SURPLUS (DEFICIT) - - K 300 Redirected Funds (To) From - - K 302 (TO) General Fund - B314 - - K 303 (TO) PIHP to Affiliate Medicaid Services Contracts - I303 - - K 303.2 (TO) PIHP to Affiliate CCBHC Medicaid Contracts - IA303 - - K 303.3 (TO) PIHP to Affiliate MI Health Link Services Contracts - ID303 - - K 303.4 (TO) PIHP to Affiliate CCBHC Non-Medicaid Contracts - L303 - -	K		NON-MDHHS EARNED CONTRACTS			
K 295 NET NON-MDHHS EARNED CONTRACTS SURPLUS (DEFICIT) - - K 300 Redirected Funds (To) From - - K 302 (TO) General Fund - B314 - - K 303 (TO) PIHP to Affiliate Medicaid Services Contracts - I303 - - K 303.2 (TO) PIHP to Affiliate CCBHC Medicaid Contracts - IA303 - - K 303.3 (TO) PIHP to Affiliate MI Health Link Services Contracts - ID303 - - K 303.4 (TO) PIHP to Affiliate CCBHC Non-Medicaid Contracts - L303 - -	K			4,340,491		4,340,491
K 300 Redirected Funds (To) From K 302 (TO) General Fund - B314 - K 303 (TO) PIHP to Affiliate Medicaid Services Contracts - I303 - K 303.2 (TO) PIHP to Affiliate CCBHC Medicaid Contracts - IA303 - K 303.3 (TO) PIHP to Affiliate MI Health Link Services Contracts - ID303 - K 303.4 (TO) PIHP to Affiliate CCBHC Non-Medicaid Contracts - L303 -	K	290	Expenditure	4,340,491		4,340,491
K 302 (TO) General Fund - B314 - - K 303 (TO) PIHP to Affiliate Medicaid Services Contracts - I303 - - K 303.2 (TO) PIHP to Affiliate CCBHC Medicaid Contracts - IA303 - - K 303.3 (TO) PIHP to Affiliate MI Health Link Services Contracts - ID303 - - K 303.4 (TO) PIHP to Affiliate CCBHC Non-Medicaid Contracts - L303 - -	K	295	NET NON-MDHHS EARNED CONTRACTS SURPLUS (DEFICIT)	-	-	-
K 303 (TO) PIHP to Affiliate Medicaid Services Contracts - I303 - - K 303.2 (TO) PIHP to Affiliate CCBHC Medicaid Contracts - IA303 - - K 303.3 (TO) PIHP to Affiliate MI Health Link Services Contracts - ID303 - - K 303.4 (TO) PIHP to Affiliate CCBHC Non-Medicaid Contracts - L303 - -	K	300	Redirected Funds (To) From			
K 303.2 (TO) PIHP to Affiliate CCBHC Medicaid Contracts - IA303 - - K 303.3 (TO) PIHP to Affiliate MI Health Link Services Contracts - ID303 - - K 303.4 (TO) PIHP to Affiliate CCBHC Non-Medicaid Contracts - L303 - -	K	302		-	-	-
K 303.3 (TO) PIHP to Affiliate MI Health Link Services Contracts - ID303 - - K 303.4 (TO) PIHP to Affiliate CCBHC Non-Medicaid Contracts - L303 - -	K	303	(TO) PIHP to Affiliate Medicaid Services Contracts - I303	-	-	-
K 303.4 (TO) PIHP to Affiliate CCBHC Non-Medicaid Contracts - L303	K	303.2	(TO) PIHP to Affiliate CCBHC Medicaid Contracts - IA303	-	-	-
	K	303.3	(TO) PIHP to Affiliate MI Health Link Services Contracts - ID303	-	-	-
	K	303.4	(TO) PIHP to Affiliate CCBHC Non-Medicaid Contracts - L303	-	-	-
	K	304	(TO) Local Funds - M315	-	-	-
K 305 FROM Local Funds - M311	K	305	FROM Local Funds - M311			-
K 390 Total Redirected Funds	K	390	Total Redirected Funds	-	-	-
K 400 BALANCE NON-MDHHS EARNED CONTRACTS (must = 0)	K	400	BALANCE NON-MDHHS EARNED CONTRACTS (must = 0)	-	-	-

					EXAMINATION	
				REPORTED		EXAMINED TOTALS
		PIHP to Affiliate CCBHC Non-Medicaid Contracts - CMHSP USE ONLY				Z. Z
	100					
	101	Revenue				_
t	102	1st & 3rd Party Collections (Not in Section 226a Funds)				
1	190	TOTAL REVENUE		-	-	-
Ē	200	EXPENDITURE				
	201	Expenditure				-
L	290	TOTAL EXPENDITURE		-	-	-
L	295	NET SURPLUS (DEFICIT)		-	-	-
L	300					
L	301	(TO) CMHSP to CMHSP Earned Contracts - J306.4		-	-	-
L	302	FROM CMHSP to CMHSP Earned Contracts - J303.5				-
L	303	FROM Non-MDHHS Earned Contracts - K303.4				-
L	304	FROM General Fund - B310.5				-
L	305	(TO) Local Funds - M316.1		-	-	-
L	306	FROM Local Funds - M309.6				-
L.	390			-	-	-
L	400	BALANCE PIHP to Affiliate CCBHC Non-Medicaid Contracts (must = 0)		-	-	-
M		LOCAL FUNDS				
М	100	REVENUE				
М	101	County Appropriation for Mental Health		1,463,392		1,463,392
М	102	County Appropriation for Substance Abuse - Non Public Act 2 Funds				-
М	103	Section 226 (a) Funds		428,297	-	428,297
М	105	Medicaid Fee for Service Adjuster Payments				-
М	106	Local Grants				-
M	107	Interest		33,394		33,394
M	109	SED Partner		(10.1.555)		- (40 / 222)
M	110	All Other Local Funding		(104,630)		(104,630)
M	111 190	Performance Bonus Incentive Pool (PBIP) Restricted Local Funding TOTAL REVENUE		1 000 450		1 000 450
M	200	EXPENDITURE		1,820,453	-	1,820,453
M	200	GF 10% Local Match		391.611		391,611
M	201	Local match cap amount		381,011	_	391,011
 " 	202	Examination Adjustment Local match cap amount				
\vdash			\$ -			
м	203	GF Local Match Capped per MHC 330.1308	T	-	-	_
М	204	Local Cost for State Provided Services		1,248,827		1,248,827
м	205	Local Contribution to State Medicaid Match (CMHSP Contribution Only)		, , ,		-
М	207	Local Match to Grants and MDHHS Earned Contracts				_
M	209	Local Only Expenditures				-
M	290	TOTAL EXPENDITURE		1,640,438	-	1,640,438
M	295	NET LOCAL FUNDS SURPLUS (DEFICIT)		180.015	-	180,015

			EXAMINATION	
		REPORTED		EXAMINED TOTALS
	200 Dedicated Funds /To\ From	HEI OHIED	1	ENGINEED TOTALS
M	300 Redirected Funds (To) From 302 (TO) General Fund - B331			
M		-	-	-
M	304 (TO) Targeted Case Management - D302 309 (TO) Injectable Medications - G302	-	-	-
M	309.1 (TO) PIHP to Affiliate Medicaid Services Contracts - I306			
M	309.2 (TO) PIHP to Affiliate Medicaid Services Contracts - IA306	-	-	-
	111	-	-	-
M	309.3 (TO) PIHP to Affiliate Opioid Health Home Services Contracts - IB306 309.4 (TO) PIHP to Affiliate Health Home Services Contracts - IC306	-	-	-
M	309.5 (TO) PIHP to Affiliate MI Health Link Services Contracts - ID306	=	-	-
		-	-	-
M	309.6 (TO) PIHP to Affiliate CCBHC Non-Medicaid Contracts - L306 310 (TO) CMHSP to CMHSP Earned Contracts - J307	-	-	-
M		-	-	-
M	311 (TO) Non-MDHHS Earned Contracts - K305	- (400,000)	-	- (400,000)
M	313 (TO) Activity Not Otherwise Reported - 0302	(109,926)	-	(109,926)
М	315 FROM Non-MDHHS Earned Contracts - K304			-
М	316 FROM PIHP to Affiliate CCBHC Medicaid Services Contracts - IA305			-
М	316.1 FROM PIHP to Affiliate CCBHC Non-Medicaid Contracts - L305	(400,000)		- (100.000)
M	390 Total Redirected Funds	(109,926)	-	(109,926)
М	400 BALANCE LOCAL FUNDS	70,089	-	70,089
N N	RISK CORRIDOR 100 REVENUE			
N	101 Stop/Loss Insurance			_
N	190 TOTAL REVENUE	-	-	_
N	300 Redirected Funds (To) From	_	-	
N	303 (TO) General Fund - B332	_		_
N	390 Total Redirected Funds	-	-	-
N	400 BALANCE RISK CORRIDOR (must = 0)	_	_	_
	THE BALANCE MICK COMMISCH (INICST - 0)	_	-	
0	ACTIVITY NOT OTHERWISE REPORTED			
0	100 REVENUE			
0	Other Revenue (describe):	689,858		689,858
0	102 Other Revenue (describe):	1,543,497		1,543,497
0	103 Other Revenue (describe):			-
0	190 TOTAL REVENUE	2,233,355	-	2,233,355
0	200 EXPENDITURE			
0	201 Other Expenditure (describe):	799,784		799,784
0	202 Other Expenditure (describe):	1,543,497		1,543,497
0	203 Other Expenditure (describe):			
0	290 TOTAL EXPENDITURE	2,343,281	-	2,343,281
0	295 NET ACTIVITY NOT OTHERWISE REPORTED SURPLUS (DEFICIT)	(109,926)	-	(109,926)
0	300 Redirected Funds (To) From			
0	302 FROM Local Funds - M313	109,926		109,926
0	390 Total Redirected Funds	109,926	-	109,926
ŏ	400 BALANCE ACTIVITY NOT OTHERWISE REPORTED	-	-	-

		REPORTED	EXAMINATION ADJUSTMENTS	EXAMINED TOTALS
Р	GRAND TOTALS			
Р	190 GRAND TOTAL REVENUE	150,450,284	-	150,450,284
Р	290 GRAND TOTAL EXPENDITURE	150,083,186	-	150,083,186
Р	390 GRAND TOTAL REDIRECTED FUNDS (must = 0)	-	-	-
Р	400 NET INCREASE (DECREASE)	367,098	-	367,098

Examined Financial Status Report - All Non-Medicaid Supplemental

Н	MDHHS EA	ARNED CONTRACTS						
Н	Grant Program Code	Grant Program Title	Project Code	Project Title	REVENUE	EXPENDITURES	CCBHC EXPENDITURES	BALANCE
Н	CBH	Comprehensive Services for Behavioral Health	ABHS	Asian Behavioral Health Services				-
Н	CBH	Comprehensive Services for Behavioral Health	BC / BWC	Benefits Coaches / Benefits to Work Coaches				-
Н	CBH	Comprehensive Services for Behavioral Health	BCDP	Branch County Diversion Project				-
Н	CBH	Comprehensive Services for Behavioral Health	BHC	Behavioral Health Consultant				-
Н	CBH	Comprehensive Services for Behavioral Health	BHH	Behavioral Health Home				-
Н	CBH	Comprehensive Services for Behavioral Health	BHSNA	Behavioral Health Services for Native Americans				-
Н	CBH	Comprehensive Services for Behavioral Health	BHSVV	Behavioral Health Services for Vietnam Veterans				-
Н	CBH	Comprehensive Services for Behavioral Health	CLUB	Clubhouse Engagement				-
Н	CBH	Comprehensive Services for Behavioral Health	CRIM	Criminal Justice				-
Н	CBH	Comprehensive Services for Behavioral Health	CRMGT	Care Management				-
Н	CBH	Comprehensive Services for Behavioral Health	CSC	Child System of Care				-
Н	CBH	Comprehensive Services for Behavioral Health	DROP**					-
Н	CBH	Comprehensive Services for Behavioral Health	DROP**					-
Н	CBH	Comprehensive Services for Behavioral Health	DROP**					-
Н	CBH	Comprehensive Services for Behavioral Health	FIT	Fit Together				-
Н	CBH	Comprehensive Services for Behavioral Health	HBHS	Hispanic Behavioral Health Services				-
Н	CBH	Comprehensive Services for Behavioral Health	IECMHC	Infant and Early Childhood Mental Health Consultation				-
Н	CBH	Comprehensive Services for Behavioral Health	IHC	Integrated Healthcare				-
Н	CBH	Comprehensive Services for Behavioral Health	**CSSE	Intensive Crisis Stabilization Service(s) Expansion				-
Н	CBH	Comprehensive Services for Behavioral Health	JIHC	Justice Involved Health Coach				-
Н	CBH	Comprehensive Services for Behavioral Health	MHAJJ	Mental Health Access and Juvenile Justice Diversion				-
Н	CBH	Comprehensive Services for Behavioral Health	MHJJSE	Mental Health and Juvenile Justice Screening Expansion	74,767	74,767		-
Н	CBH	Comprehensive Services for Behavioral Health	MHJJSP	Mental Health Juvenile Justice Screening Project				-
Н	CBH	Comprehensive Services for Behavioral Health	MHTC	58th District Mental Health Court Expansion				-
Н	CBH	Comprehensive Services for Behavioral Health	MICHT	Michigan Healthy Transitions				-
Н	CBH	Comprehensive Services for Behavioral Health	NCC	Enhanced Nutrition Care Coordination and Medical Culinary Ed Prgms				-
Н	CBH	Comprehensive Services for Behavioral Health	NTPH	Navigators for Transition from Psychiatric Hospitals				-
Н	CBH	Comprehensive Services for Behavioral Health	OBRA	Pre-Admission Screening Annual Resident Reviews	282,031	282,031		-

ш	MINUUE E	ARNED CONTRACTS		-				
п		ARNED CONTRACTS	1	<u> </u>	T		П	
	Grant		Bi4				CODING	
١.,	Program		Project	Decin et Title	REVENUE	EVENDITUDES	CCBHC	DALLANCE
Н	Code	Grant Program Title	Code	Project Title	NEVENUE	EXPENDITURES	EXPENDITURE \$	BALANCE
н	CBH	Comprehensive Services for Behavioral Health	PACC	Promoting Access and Continuity of Care				_
Н	CBH	Comprehensive Services for Behavioral Health	PCPCP	Psychiatric Consultation to Primary Care Practices				
Н	CBH	Comprehensive Services for Behavioral Health	PDTOB	Peer Driven Tobacco Cessation				
Н	CBH	Comprehensive Services for Behavioral Health	PHC	Peer(s) as Health Coach(es)				
Н	СВН	Comprehensive Services for Behavioral Health	PIPBHC	Promoting Integration of Primary and Behavioral Health Care				
Н	CBH	Comprehensive Services for Behavioral Health	PMTO*	,				
Н	CBH	Comprehensive Services for Behavioral Health	RCVC	Recovery Conference				-
Н	СВН	Comprehensive Services for Behavioral Health	RPTS	Regional PMTO Training Support				
Н	CBH	Comprehensive Services for Behavioral Health	RT	Rural Transportation				
Н	CBH	Comprehensive Services for Behavioral Health	RTTSE	Infant and Early Childhood Mental Health Consultation.	87,960	87,960		
Н	CBH	Comprehensive Services for Behavioral Health	SCCHB	Saginaw Community Care HUB				
Н	CBH	Comprehensive Services for Behavioral Health	SCLCA	988 Suicide and Crisis Lifeline SAMHSA Cooperative Agreement				
Н	CBH	Comprehensive Services for Behavioral Health	SFEP	First Episode Psychosis				-
Н	CBH	Comprehensive Services for Behavioral Health	SPTTA	Statewide PMTO Training and TA				
Н	CBH	Comprehensive Services for Behavioral Health	TBRS	Technology-Based Recovery Support				
Н	CBH	Comprehensive Services for Behavioral Health	TCR	Transportation to Crisis Residential				
Н	CBH	Comprehensive Services for Behavioral Health	TCSCCT	Tri-County Strong Crisis Counseling & Training				
Н	CBH	Comprehensive Services for Behavioral Health	TFCCT	Trauma Focused CBT Coordination & Training				-
Н	CBH	Comprehensive Services for Behavioral Health	TFCO	Treatment Foster Care Oregon				
Н	CBH	Comprehensive Services for Behavioral Health	TIC / TISC	Trauma Informed Care / System of Care				-
Н	CBH	Comprehensive Services for Behavioral Health	TPC	Tuscola Peer Center				-
Н	CBH	Comprehensive Services for Behavioral Health	VET*		130,898	130,898		
Н	SUBTO	TAL Comprehensive Services for Behavioral Health			575,656	575,656	-	-
Н	CCBH	COVID-19 Comprehensive Services for Behavioral Health	CCR	Children's Crisis Residential				-
Н		COVID-19 Comprehensive Services for Behavioral Health	CMHCSS	Children's Mental Health COVID Supplemental Services				-
Н	CCBH	COVID-19 Comprehensive Services for Behavioral Health	EOPSA	Early Onset Psychosis Set-Aside				-
Н	CCBH	COVID-19 Comprehensive Services for Behavioral Health	MHCM*	Mental Health COVID Mitigation and Testing				-
Н		COVID-19 Comprehensive Services for Behavioral Health	MHCSS	Mental Health COVID Supplemental Services				-
Н		COVID-19 Comprehensive Services for Behavioral Health	NMOS	CCBHC Non-Medicaid Operations Support				
Н		COVID-19 Comprehensive Services for Behavioral Health	WFSS	ACT and Dual ACT/IDDT Financial Incentive				
Н		TAL COVID-19 Comprehensive Services for Behavioral Health	T		-	-	-	
Н		COVID-19 Substance Use and Gambling Services	ADM	ARPA Administration				-
Н	CSUGS	COVID-19 Substance Use and Gambling Services	PREV	ARPA Prevention				-

Н	MDHHS EA	ARNED CONTRACTS						
	Grant Program		Project	Don't stiffe	DEVENUE	EVENINTUE	CCBHC	Dillance
Н	Code	Grant Program Title	Code	Project Title	REVENUE	EXPENDITURE\$	EXPENDITURES	BALANCE
					1			
Н		COVID-19 Substance Use and Gambling Services	PREVII	Prevention II COVID				-
Н		COVID-19 Substance Use and Gambling Services	SUDADII	Substance Use Disorder Administration COVID				-
Н	CSUGS	COVID-19 Substance Use and Gambling Services	TRMTA	ARPA Treatment and Access				-
Н	CSUGS	COVID-19 Substance Use and Gambling Services	TRMTII	Treatment COVID				-
Н	CSUGS	COVID-19 Substance Use and Gambling Services	WSSII	Women's Specialty Services COVID				-
Н		TAL COVID-19 Substance Use and Gambling Services			-	-	-	-
Н	EBSJJ	Evidence Based Services for Youth in the Juvenile Justice System	EBSJJ	Evidence Based Services for Youth in the Juvenile Justice System				-
Н	SUBTO	TAL Evidence Based Services for Youth in the Juvenile Justice Syste	m	,	-		-	
Н		Housing and Homeless Services	PSH	Permanent Supportive Housing Dedicated Plus				-
Н		Housing and Homeless Services	RRP	Consolidated Rapid Re-Housing				_
H		Housing and Homeless Services	SH	Permanent Supportive Housing Statewide Leasing				
			SPC*	17 3 3				-
<u>H</u>		Housing and Homeless Services	SPC"	Permanent Supportive Housing				-
Н		TAL Housing and Homeless Services		I	-	-	-	-
Н		Juvenile Urgent Response Teams	JURT	Juvenile Urgent Response Teams				-
Н		TAL Juvenile Urgent Response Teams			-	-	-	-
Н	MCSHR	Midland County Supportive Housing Resource	MCSHR	Midland County Supportive Housing Resource				-
Н	SUBTO	TAL Midland County Supportive Housing Resource			-	-	-	-
Н	PATH	Projects for Assistance in Transition from Homelessness	PATH	Projects for Assistance in Transition from Homelessness				-
Н	SUBTO	TAL Projects for Assistance in Transition from Homelessness			-	-	-	-
Н	RPC	Regional Perinatal Collaborative	RPC	Regional Perinatal Collaborative				-
Н	SUBTO	TAL Regional Perinatal Collaborative		, ,	-	-	-	-
Н		Substance Abuse & Mental Health COVID-19 Grant Program	SAMHC	Substance Abuse & Mental Health COVID-19 Grant Program	105,043	105,043		-
H		TAL Substance Abuse & Mental Health COVID-19 Grant Program	07 1111110	Castalite / Isaac a monal roam Covis to Grant 109 am	105,043	105,043	_	_
H		Suicide Lifeline Capacity Building Grant	SLCBG	Suicide Lifeline Capacity Building Grant	100,010	100,010		-
Н		TAL Suicide Lifeline Capacity Building Grant		<u> </u>	-	-	-	-
Н		Substance Use and Gambling Services	GRT	Gambling Residential Treatment				-
Н		Substance Use and Gambling Services	MGDPP	Michigan Gambling Disorder Prevention Project				-
H		Substance Use and Gambling Services	MYTIEP	Michigan Youth Treatment Improvement & Enhancement PIHP				-
Щ		Substance Use and Gambling Services	PPWP PREV	Pregnant and Postpartum Women-Pilot				-
H		Substance Use and Gambling Services Substance Use and Gambling Services	SDA	Prevention				-
H		Substance Use and Gambling Services Substance Use and Gambling Services	SORII	State Disability Assistance State Opioid Response II				-
뉴		Substance Use and Gambling Services	SUDADM	Substance Use Disorder - Administration (ADM)				<u> </u>
Η̈́		Substance Use and Gambling Services	SUDTII	Substance Use Disorder Services - Tobacco II				
H		Substance Use and Gambling Services	TRMT	Treatment and Access Management				-
Η̈́		Substance Use and Gambling Services	WSS	Substance Use Disorder Services - Womens' Specialty Services				-
H		TAL Substance Use and Gambling Services			-	-	-	-
Н		Other MDHHS Earned Contracts (describe): LSHP			449,756	449,756		-
Н		Other MDHHS Earned Contracts (describe): FACLC			16,500	16,500		-
Н		TAL Other MDHHS Earned Contracts			466,256	466,256	-	-
Н	BALANCE	MDHHS EARNED CONTRACTS (must = 0)			1,146,955	1,146,955	-	-

Examined Financial Status Report - All Non-Medicaid Direct Care Wage - Supplemental

Examined Financial Status Report - All Non-Medicaid Direct Care Wage - Supplemental For the Year Ended September 30, 2022

			Fiscal period	
I			10/1/21-9/30/22	Total
ı		PIHP to AFFILIATE MEDICAID SERVICES CONTRACTS - CMHSP USE ONLY		
Ι	201	Expenditure - Medicaid	119,685,395	119,685,395
I	201	Expenditure - Medicaid Direct Care Wage	5,789,258	5,789,258
I	201	SUBTOTAL Medicaid Expenditures (incl Direct Care Wage)	125,474,653	125,474,653
I	202	Expenditure - Healthy Michigan Plan	10,939,584	10,939,584
	202	Expenditure - Healthy Michigan Plan Direct Care Wage	503,414	503,414
	202	SUBTOTAL Healthy Michigan Plan Expenditures (incl Direct Care Wage)	11,442,998	11,442,998
	203	Expenditure - MI Health Link		-
I	203	Expenditure - MI Health Link Direct Care Wage		-
Ι	203	SUBTOTAL MI Health Link Expenditures (incl Direct Care Wage)	-	-
I	290	TOTAL EXPENDITURE	136,917,651	136,917,651

		REMARKS		
Г		Remarks may be added about any entry or activity on the report for which additional information ma	y be useful.	
ſ		Total Medicaid Direct Care Wage (Medicaid DCW - I. 201 + MI Health Link DCW - I. 203)	5,789,258	

Examined Contract Reconciliation and Cash Settlement - General Fund

Examined Contract Reconciliation and Cash Settlement - General Fund For the Year Ended September 30, 2022

1.	General Fund Services - Available Resources	Funding Resources
a.	CMH Operations (FSR B 101)	3,667,293
b.	Intentionally left blank	
C.	Intentionally left blank	
d.	Sub-Total General Fund Contract Authorization	\$ 3,667,293
e.	1st & 3rd Party Collections (FSR B 121 + B 122)	-
f.	Prior Year GF Carry-Forward (FSR B 123)	182,078
g.	Intentionally left blank	
h.	Redirected CMHSP to CMHSP Contracts (FSR B 313)	-
i.	Redirected Non-MDHHS Earned Contracts (FSR B 314)	-
j.	Sub-Total Other General Fund Resources	\$ 182,078
k.	Local 10% Associated to 90/10 Services (FSR M 201)	391,611
I.	Local 10% Match Cap Adjustment (FSR M 203)	-
m.	Sub-Total Local 10% Associated to 90/10 Services	\$ 391,611
n.	Total General Fund Services - Resources	\$ 4,240,982

3.	Summary of Resources / Expenditures	Amount
a.	Total General Fund Services - Resources	4,240,982
b.	Total General Fund Services - Expenditures	3,943,973
C.	Sub-Total General Fund Services Surplus (Deficit)	\$ 297,009
d.	Less: Forced Lapse to MDHHS (GF work sheet 5 d column F)	
e.	Net General Fund Services Surplus (Deficit)	\$ 297,009

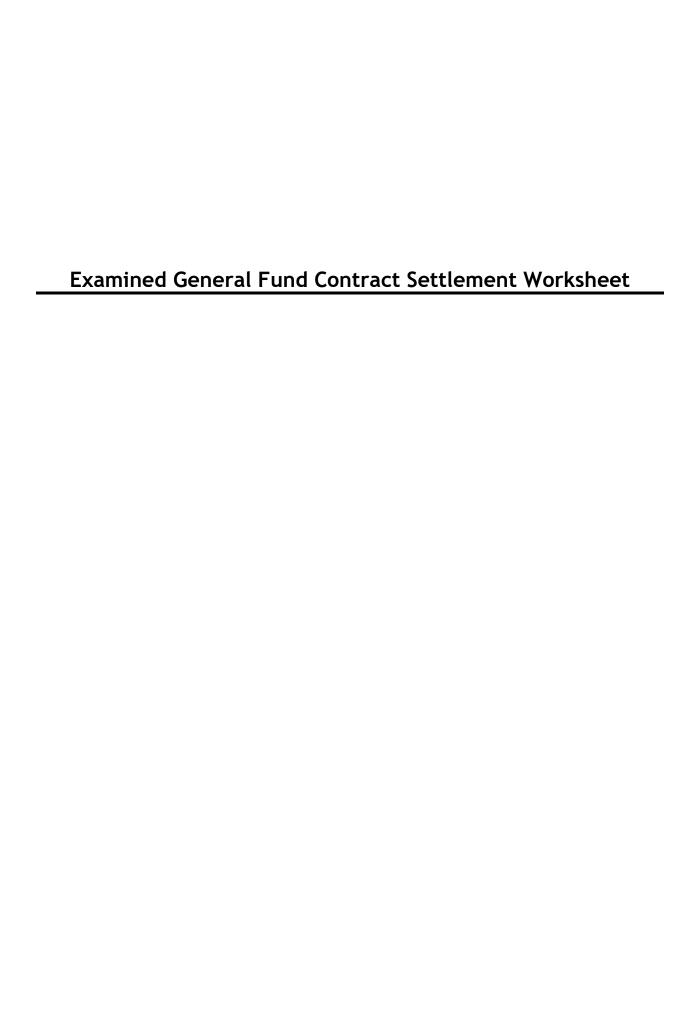
4.	Disposition:	Amount
a.	Surplus	
b.	Transfer to Fund Balance - GF Carry-Forward Earned	(183,365)
C.	Lapse to MDHHS - Contract Settlement	(113,644)
d.	Total Disposition - Surplus	\$ (297,009)
e.	Deficit	
f.	Redirected from Local (FSR B 331)	
g.	Redirected from risk corridor (FSR B 332)	-
h.	Total Disposition - Deficit	\$ -

5.	Cash Settlement: (Due MDHHS) / Due CMHSP	Amount
a.	Forced Lapse to MDHHS	-
b.	Lapse to MDHHS - Contract Settlement	(113,644)
C.	Return of Prior Year General Fund Carry-Forward	
d.	Intentionally left blank	
e.	Contract Authorization - Late Amendment	3,667,293
f.	Intentionally left blank	
g.	Misc: (please explain)	
h.	Total Cash Settlement: (Due MDHHS) / Due CMHSP	\$ 3,553,649

2.	General Fund Services - Expenditures	90/10 - Local Cap	Expe	enditures
a.	100% MDHHS Matchable Services (FSR B 201)			-
b.	100% MDHHS Matchable Services - CMHSP Local Match Cap (FSR B 202)			-
C.	90/10% MDHHS Matchable Services (FSR B 203 Column A)	3,916,109		
d.	Local 10% Match Cap Adjustment (FSR M 203)	•		3,916,109
e.	Intentionally left blank			
f.	Intentionally left blank			
g.	Sub-Total General Fund	Services - Expenditures	\$	3,916,109
h.	Intentionally left blank			
İ.	Intentionally left blank			
j.	Intentionally left blank			
k.	Intentionally left blank			
I.	Intentionally left blank			
m.	Intentionally left blank			
n.	GF Supplement for Unfunded Targeted Case Management (FSR B 304)			27,864
0.	Intentionally left blank			
p.	Intentionally left blank			
q.	GF Supplement for Injectable Medications (FSR B 309)			-
r.	GF Supplement for PIHP to Affiliate Medicaid Services Contracts (FSR B 310)			-
S.	GF Supplement for PIHP to Affiliate CCBHC Medicaid Contracts (FSR B 310.1)			-
t.	GF Supplement for PIHP to Affiliate Opioid Health Home Services Contracts (FS	SR B 310.2)		-
u.	GF Supplement for PIHP to Affiliate Health Home Services Contracts (FSR B 31	0.3)		-
٧.	GF Supplement for PIHP to Affiliate MI Health Link Services Contracts (FSR B 3	10.4)		-
W.	GF Supplement for PIHP to Affiliate CCBHC Non-Medicaid Contracts (FSR B 310	0.5)		-
X.	GF Supplement for CMHSP to CMHSP Contracts (FSR B 312)			-
у.	Sub-Total General Fund Services Supplement - Expenditures		\$	27,864
Z.	Total General Fund Services - Expenditures		\$	3,943,973

6.	General Fund MDHHS Commitment	
a.	MDHHS / CMHSP Contract Funded Expenditures	3,370,284
b.	Earned General Fund Carry-Forward	183,365
C.	Total MDHHS General Fund Commitment	\$ 3,553,649

7. Report Certification		
	Cash	Carry
	Settlement	Forward
Examined	\$ 3,553,649	\$ 183,365
Original	3,553,649	183,365
Increase (Decrease)	\$ -	\$ -
Comments:		



Examined General Fund Contract Settlement Worksheet For the Year Ended September 30, 2022

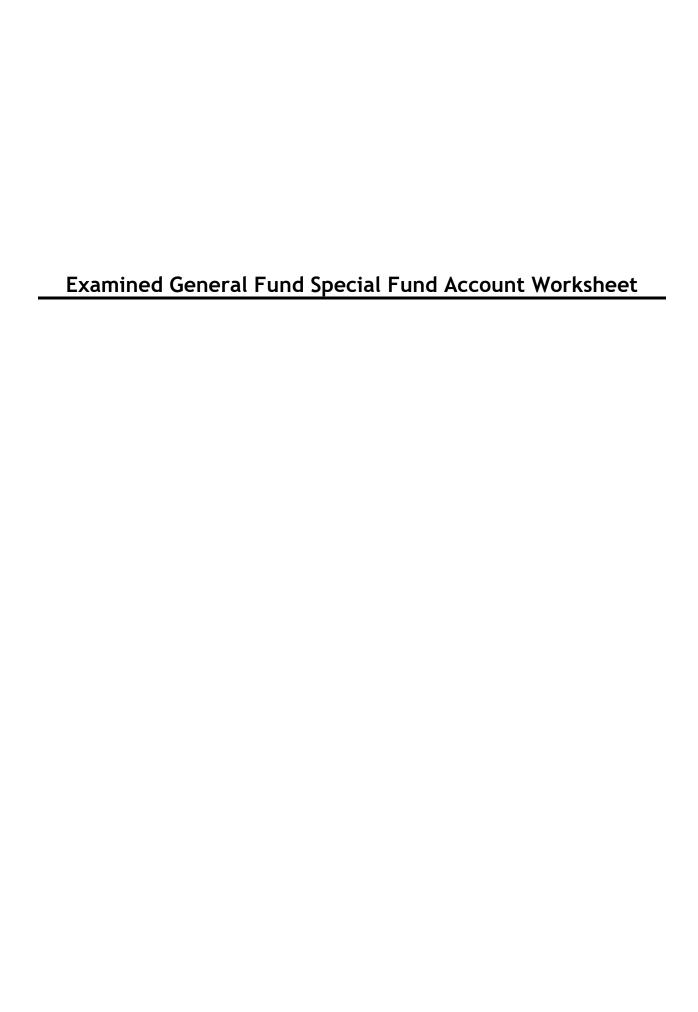
				Cash Received		
		Contract		After 9/30		CMHSP / (MDHHS) Cash
1.	General Fund (Formula and Categorical Funding)	Authorization	Through 9/30	Prior to Settlement	Total	Settlement
â	a. CMH Operations	3,667,293			-	3,667,293
ŀ	o. Intentionally left blank				-	-
(c. Total Current FY GF Authorization / Cash Received / Cash Settlement	\$ 3,667,293	\$ -	\$ -	\$ -	\$ 3,667,293

2.	Current Year - General Fund Carry-Forward - Maximum	Contract Authorization	Maximum C/F
a.	CMH Operations	3,667,293	
b.	Total Current Year Maximum Carry-Forward	\$ 3,667,293	\$ 183,365

3. Prior Year - General Fund Carry-Forward	FY	If balance of Prior Year GF Carry-Forward is not zero, balance must be explained
a. Prior Year GF Carry-Forward Earned	182,078	
b. Prior Year GF Carry-Forward (FSR B 123)	182,078	
c. Balance of Prior Year General Fund Carry-Forward	\$ -	

4.	Categorical - Categories	Authorization	Expenditures	Lapse	Cost Above Authorizations
a.	Other Funding - Please explain			-	-
b.	Other Funding - Please explain			-	-
C.	Other Funding - Please explain			-	-
d.	Totals	\$ -	\$ -	\$ -	\$ -

5.	Narrative: Both CRCS and Contract Settlement Worksheet



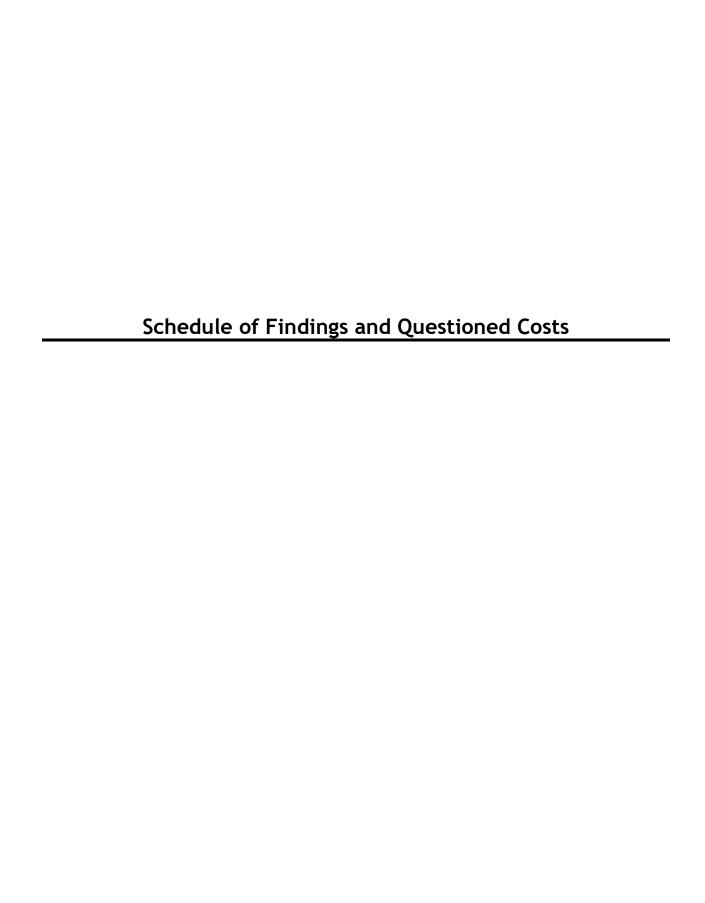
Examined General Fund Special Fund Account For the Year Ended September 30, 2022

Part A: Mental Health Code (MHC) 330.1311 - County Funding Level		EXAMINATION ADJUSTMENTS	EXAMINED TOTAL
1. County Funding - 1979/1980			\$ -
2. County Funding - Current Fiscal Year			\$ -

Part B: Mental Health Code (MHC) 330.1226a - Cash Collections Year to Date by Service Category and Source							
Service Category	(1) Individuals Relatives	(2) Insurers Including Medicare	(3) Medicaid Health Plan Organizations		(4) Total	EXAMINATION ADJUSTMENTS	EXAMINED TOTAL
Inpatient Services				\$	-		\$ -
Residential Services				\$	-		\$ -
Community Living Services				\$	-		\$ -
Outpatient Services				\$	-		-
5. Total	\$ -	\$ -	\$ -	\$	-	\$ -	-

Part C: Mental Health Code (MHC) 330.1226a - Cash Collections Quarterly Summary				EXAMINATION ADJUSTMENTS	EXAMINED TOTALS	
First Quarter		\$	282,978		\$	282,978
2. Second Quarter		\$	190,419		\$	190,419
3. Third Quarter		\$	(176,663)		\$	(176,663)
4. Fourth Quarter		\$	131,563		\$	131,563
5. Total		\$	428,297	\$ -	\$	428,297

Explanation of Accrual and Examination Adjustments



Schedule of Findings and Questioned Costs Year Ended September 30, 2022

Section I - Summary of Accountant's Results

Medicaid Program

Type of accountant's report issued on compliance:

unmodified

Internal control over the Medicaid program:

Material weakness(es) identified?

no

Significant deficiency(ies) identified that are not considered to be material weakness(es)?

none reported

Material noncompliance with the provisions of laws, regulations or contracts noted?

no

Known fraud identified?

no

General Fund Program

Type of accountant's report issued on compliance:

unmodified

Internal control over the General Fund Program:

Material weakness(es) identified?

no

Significant deficiency(ies) identified that are not considered to be material weakness(es)?

none reported

Material noncompliance with the provisions of laws, regulations or contracts noted?

contracts noted:

no

Known fraud identified?

no

Section II - Findings and Questioned Costs

None for the year ended September 30, 2022.

Section III - Examination Adjustments

None for the year ended September 30, 2022.

Prior Year Findings and Questioned Costs

None reported for the year ended September 30, 2021.